## SIEMENS

## **Product data sheet**

## 3RT1056-6AP36



CONTACTOR, 90KW/400V/AC-3, AC(40...60HZ)/DC OPERATION UC 220...240V AUXIL. CONTACTS 2NO+2NC 3-POLE, SIZE S6 BAR CONNECTIONS CONVENT. OPERATING MECHANISM SCREW TERMINAL

General technical data:			
product brand name		SIRIUS	
Size of the contactor		S6	
Protection class IP / on the front		IP00	
Degree of pollution		3	
Installation altitude / at a height over sea level / maximum	m	2,000	
Ambient temperature / during operating	°C	-25 +60	
Mechanical operating cycles as operating time			
of the contactor / typical		10,000,000	
of the contactor with added auxiliary switch block / typical		10,000,000	
<ul> <li>of the contactor with added electronics-compatible auxiliary switch block / typical</li> </ul>		5,000,000	
Main circuit:			
Number of NC contacts / for main contacts		0	
Number of NO contacts / for main contacts		3	
Operational current			
• at AC-1 / at 400 V			
• at 40 °C ambient temperature / rated value	А	215	
• at 60 °C ambient temperature / rated value	А	185	
• at AC-3 / at 400 V / rated value	А	185	

• at AC-4 / at 400 V / rated value	А	160
<ul> <li>with 1 current path / at DC-1</li> </ul>		
• at 24 V / rated value	А	160
• at 110 V / rated value	А	18
• with 2 current paths in series / at DC-1		
• at 24 V / rated value	А	160
• at 110 V / rated value	А	160
• with 3 current paths in series / at DC-1		
• at 24 V / rated value	А	160
• at 110 V / rated value	А	160
• with 1 current path / at DC-3 / at DC-5		
• at 24 V / rated value	А	160
• at 110 V / rated value	А	2.5
• with 2 current paths in series / at DC-3 / at DC-5		
• at 24 V / rated value	А	160
• at 110 V / rated value	А	160
• with 3 current paths in series / at DC-3 / at DC-5		
• at 24 V / rated value	А	160
• at 110 V / rated value	А	160
Service power		
• at AC-2 / at 400 V / rated value	kW	104
• at AC-3 / at 400 V / rated value	kW	104
• at AC-4 / at 400 V / rated value	W	90,000

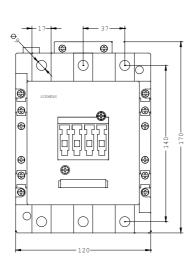
Control	
Control	CITCUIT
GOTILIO	CII CUIL.

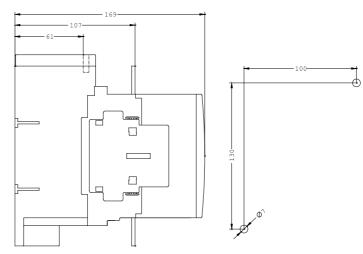
Design of the surge suppressor		with varistor
Type of voltage / of the controlled supply voltage		AC/DC
Operating range factor control supply voltage rated value / of the magnet coil		
• at 50 Hz		
• for AC		0.8 1.1
• at 60 Hz		
• for AC		0.8 1.1
• for DC		0.8 1.1
Apparent pull-in power / of the solenoid / for AC	V·A	300
Apparent holding power / of the solenoid / for AC	V·A	5.8
Inductive power factor / with the pull-in power of the coil		0.9
Inductive power factor / with the pull-in power of the coil		0.8
Pull-in power / of the solenoid / for DC	W	360
Holding power / of the solenoid / for DC	W	5.2

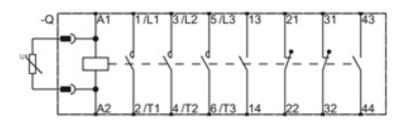
Auxiliary circuit:		
Contact reliability / of the auxiliary contacts		1 faulty switching per 100 million (17 V, 1 mA)
Number of NC contacts / for auxiliary contacts / instantaneous switching		2
Number of NO contacts / for auxiliary contacts / instantaneous switching		2
Short-circuit:		
Design of the fuse link		
• for short-circuit protection of the auxiliary switch / required		fuse gL/gG: 10 A
<ul> <li>for short-circuit protection of the main circuit</li> </ul>		
<ul> <li>with type of assignment 1 / required</li> </ul>		fuse gL/gG: 355 A
• at type of coordination 2 / required		fuse gL/gG: 315 A
Installation/mounting/dimensions:		
Type of mounting		screw fixing
series installation		Yes
Width	mm	120
Height	mm	172
Depth	mm	180
Distance, to be maintained, to earthed part / sidewards	mm	10
Connection type:		
Design of the electrical connection		
for main current circuit		screw-type terminals
<ul> <li>for auxiliary and control current circuit</li> </ul>		screw-type terminals
Type of the connectable conductor cross-section		
<ul> <li>for AWG conductors / for main contacts</li> </ul>		4 250 kcmil
<ul> <li>for auxiliary contacts</li> </ul>		
• solid		2x (0.5 1.5 mm²), 2x (0.75 2.5 mm²), max. 2x (0.75 4 mm²)
finely stranded		
with conductor end processing		2x (0.5 1.5 mm²), 2x (0.75 2.5 mm²)
<ul> <li>for AWG conductors / for auxiliary contacts</li> </ul>		2x (20 16), 2x (18 14), 1x 12

Certificates/approvals:

General Product	Approval				Functional Safety / Safety of Machinery
	(SA)	GOST			Type Examination
Declaration of Conformity	Test Certificate	S			
CE EG-Konf.	<u>other</u>	Special Test Certificate			
Shipping Approv	al				
ABS		GL	RMRS		
other					
<u>Confirmation</u>	other	Environmental Confirmations			
Further informat	ion:				
	ownloadcenter (Cat .com/industrial-contro	alogs, Brochures,) Is/catalogs			
	ne ordering system) .com/industrial-contro				
Cax online generat					
		s, Characteristics, FAQ /W/view/en/3RT1056-6AF			
	-	imension drawings, 3D db/cax_en.aspx?mlfb=3R		t diagrams,)	







last change:

May 20, 2013