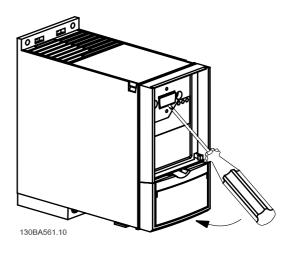
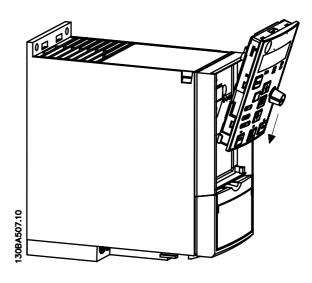


## ■ AF-60 LP<sup>TM</sup> LCP Mounting Instruction

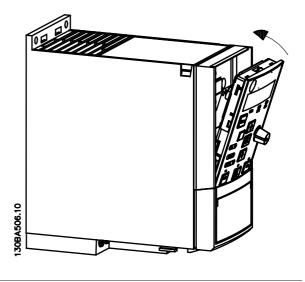
**Step 1**Use a screwdriver to knock out the plastic part covering the LCP plug



Step 2
Place the bottom of the LCP in the drive



**Step 3**Push the top of the LCP into the drive



MI.02.G1.22

